JX 2-120 Q10 NT20 (Ex)



Electric - Qmax 44 m³/h - 733 l/min (193 USgpm) - Hmax 20 m (65 ft) Code on request



Indicative picture of the product

Product Data

Suction port

Threaded - 2" ISO 228 (BSP)

Delivery port

Threaded - 2" ISO 228 (BSP)

44 m³/h - 733 l/min (193 USgpm)

20 m (65 ft)

Solids handling

25 mm (1")

Motor power

2,2 kW - 3 HP

Motor type

IEC standard

Cast iron frame

Motor brand

CEMP

Weight

75 kg (165 lb)

Close-coupled self-priming centrifugal pump with electric motor

Characteristics

The J series self-priming centrifugal pumps are used in applications where a rapid priming capacity is required from demanding suction heights combined with the ability to transfer and manage polluted fluids, dirty and abrasives with suspended large diameter solids. The system is based on an inspectable pump casing which also acts as a water tank allowing a first quick priming without auxiliary systems, simplifying management of the system and reducing the time for maintenance. Within the physically permitted suction height limits, J pumps are a more comfortable and reliable solution than submersible pumps and vertical submersed impeller pumps. JX pumps include a thermocouple for back-sealing quench fluid temperature measurement. The pumping units in accordance with Directive 2014/34 / EU, have the following identification marking:





Benefits

1) Rapid self-priming

Without foot valve up to a height of 7.5 m (24.5 ft)

2) High resistance

To abrasive liquids which are turbid and sandy

3) Semi-open impeller

High thickness casting impact resistant

4) Wear plate

Easily replaceable stainless steel wear plate, front to the impeller

5) Easy maintenance

Removable front cover for direct access to the impeller

Applications

Industry:

clean, dirty, sandy, muddy, neutral, alkaline, acidic liquids; low viscous petroleum products, solvents even if dirty; milk of lime, caustic soda; washing, cooling, recirculation, smoke scrubbing.

Treatment:

pumping polluted corrosive wastewater containing sand, mud or solids in suspension; dosing neutralizing liquids; pumping out settled sludge.

loading and unloading; bilge pumping; washing, firefighting, stripping, sanitary duty and circulation.

Agriculture:

surface irrigation; liquid manure oxygenation; transfer and spraying liquid manure or fertilizers; distribution of liquid animal feed; transfer of wine must; washing.

Varisco S.r.I. has certified its Quality, Environment and Safety Management System in accordance with the requirements of the international standard ISO 9001-14001-45001, recognized by the Lloyd Register.

JX 2-120 Q10 NT20 🖎



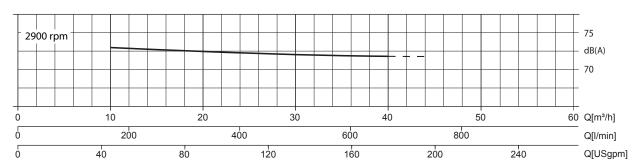
PERFORMANCE CURVES

Test according to UNI EN ISO 9906 standard - level 2B Test liquid: clean water, density 1.000 kg/m³ Spherical solids handling: D.25 mm (1")

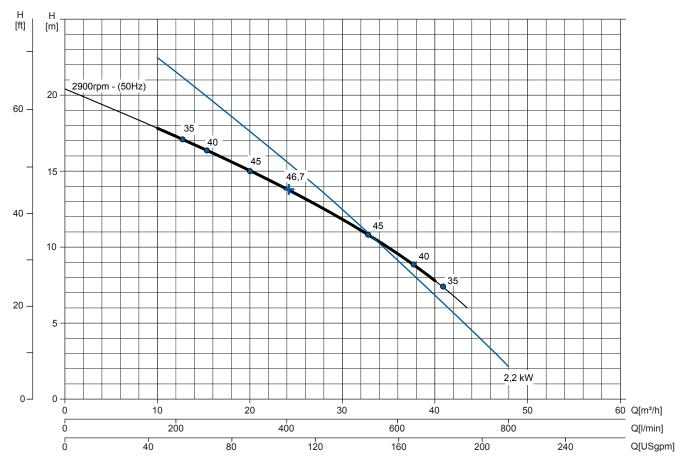
Priming time (2,900 rpm): **26s from 1,5 m (5 ft)** Installed power: **2,2 kW - 3 HP (2900 rpm)**

Noise Curve

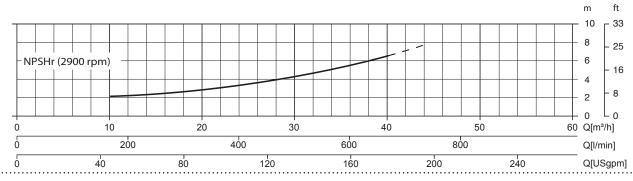
dB(A)=max noise level at 1 m



Multiple Speed Curve



NPSHr Curve



JX 2-120 Q10 NT20 🖎



TECHNICAL DATA

_	_	m	n

Pump model	J2-120	
Qmax [2,900 rpm]	44 m³/h - 733 l/min (193 USgpm)	
Hmax [2,900 rpm]	20 m (65 ft)	
Suction port	Threaded - 2" ISO 228 (BSP)	
Delivery port	Threaded - 2" ISO 228 (BSP)	
Impeller type	Semi-open, 3 vanes	
Solids handling	25 mm (1")	
Casing	EN 1561 EN-GJL-200 cast iron + zinc anodes	
Impeller	ASTM A351 CF3M stainless steel	
Wear plate	ASTM A351 CF3M stainless steel	
Non-return valve	Check-valve, FKM	
Shaft	SAF 2205 stainless steel	
Mechanical seal	Silicon carbide / Silicon carbide	
Elastomers	FKM	
Lubrification	Liquid	
Thermocouple	"J" type - Temperature range from 0° up to 300°C	
Oiler	Glass - Capacity 140 cc	

Motor

Mains supply (Three-phase)	220 VD/380 VY ± 5%	230 VD/400 VY ± 5%	240 VD/415 VY ± 5%
Frequency (Nominal speed)		50 Hz ± 2% / 2,900 rpm	
Absorbed current	4,44 A (Y)	4,33 A (Y)	4,22 A (Y)
Starting Current Is/In	7.8	8.45	8.95
Efficiency (100%)	86,1% (IE3)	86,2% (IE3)	86,2% (IE3)
Model		CEMP	
Standards		IEC 60034-1	
Construction	cast iron, TEFC		
Mounting arrangement	IM 2101 B34		
No. poles	2		
Rated power	2,2 kW - 3 HP		
Degree of protection	Ex-db IIB T4 Gb / IP55		
Markings	CE		
Insulation class/Temperature	F/80°K		
Duty type	Continuous - S1		
Temperature sensors		PTC, available as option	

Arrangement

Model	Close-coupled N
Dimensions	190 x 596 x 291 mm (7.5 x 23.5 x 11.5")
Coating	Polyurethane enamel, average thickness of 100 μm
Color	RAL 5010 blue (standard)
Features	Close-coupled with rigid coupling "N"
Height connection	0,2 m (0.7 ft)

Optionals

Flanged ports DN50 PN16 EN1092-1 Type B	cod. 10042790	
Flanged ports 2" ANSI B16.5 Class 150 R.F.	cod. 10042826	

Weight

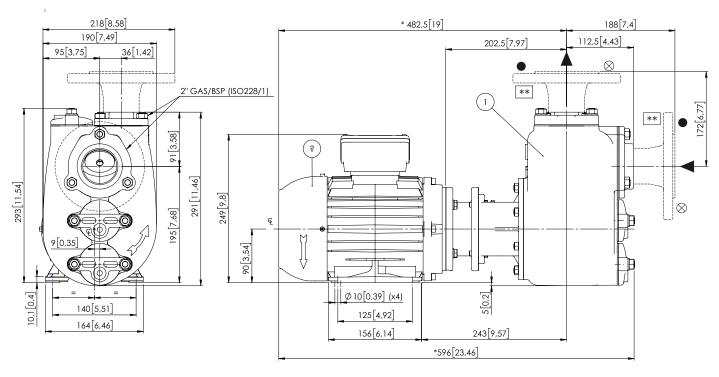
Net weight	75 kg (165 lb)

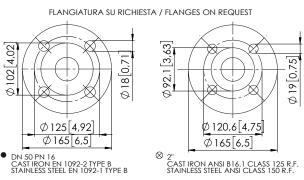
JX 2-120 Q10 NT20 🖎



DIMENSIONS

mm [in]





PACKAGING DIMENSIONS

Dimensions

JX 2-120 Q10 NT20 (L x W x H mm) Gross weight (pump + packing) 720 x 270 x 480 + BOX 79 kg (174 lb) Kg

